

Taoyuan, 324, Taiwan, R.O.C. TEL: 886-3-4690038 FAX: 886-3-4697532 E-mail: <u>tstsales@mail.taisaw.com</u> Web: <u>www.taisaw.com</u>

Product Specifications Approval Sheet

Product Name: TCXO SMD 2.5x2.0 26.000MHz

TST Part No.: TX0486A

Customer Part No.:_____

Company:	
Division:	
Approved by:	
Date:	

Checked by:	CC Hsu	(.(12		<u></u>
Approved by:	Kelly Huang		Konly 1	ty
			J	0
Date:	9/23/2013			

- 1. Customer signed back is required before TST can proceed with sample build and receive orders.
- 2. Orders received without customer signed back will be regarded as agreement on the specifications.
- Any specifications changes must be approved upon by both parties and a new revision of specifications shall be released to reflect the changes.

FR-71S03-02

TAI-SAW TECHNOLOGY CO., LTD. TCXO SMD 2.5x2.0 26.000MHz

MODEL NO.: TX0486A

REV. NO.: 3

Revise:

T

Rev.	Rev.	Rev. Account	Date	Ref. No.	Revised by
	Page				
1	N/A	Initial release	06/19/12	N/A	C.C. Hsu
2		Modify spec for MTK	04/12/13	ECN-201300144	C.C. Hsu
3		Supply voltage range 1.7~3.3V	09/23/13	ECN-201300320	C.C. Hsu



TAI-SAW TECHNOLOGY CO., LTD. No. 3, Industrial 2nd Rd., Ping-Chen Industrial District,

No. 3, Industrial 2nd Rd., Ping-Chen Industrial District, Taoyuan, 324, Taiwan, R.O.C. TEL: 886-3-4690038 FAX: 886-3-4697532 E-mail: tstsales@mail.taisaw.com Web: www.taisaw.com

TCXO SMD 2.5x2.0 26.000MHz

MODEL NO.: TX0486A

Features:

- Ultra Miniature SMD Package
- Good Frequency Stability
- Good Phase Noise Response

Description and Applications:

Surface mount 2.5mmx2.0mm TCXO for use in wireless communications devices

Electrical Specifications:

TX0486A	Specifications			
Nominal Frequency, Fo	26.000 MHz			
Storage Temperature Range	-40°C to +85°C			
Operating Temperature Range	-40°C to +85°C			
Power Supply Voltage, Vcc	1.7~3.3V (Reference to 2.8V)			
Output Voltage with Load 10pF//10KΩ, Vout	0.8 Vp-p min			
Output Waveform	Clipped Sinewave			
Power Supply Current, Icc	1.5 mA max			
Frequency Tolerance as received	+/- 1.0 ppm max @ 25°C +/- 3°C			
Frequency Tolerance after reflow	+/- 2.0 ppm max @ 25°C +/- 3°C			
 Frequency Stability a. Vs. Temperature (-20~65°C) Vs. Temperature (-30~85°C) Vs. Temperature (-40~-30°C) b. Vs. Load varied 10pF//10KΩ+/-5% c. Vs. Supply Voltage varied 2.8V+/-5% 	+/- 0.5 ppm reference to 25°C +/- 2.0 ppm reference to 25°C +/- 3.0 ppm reference to 25°C +/- 0.1 ppm +/- 0.1 ppm			
Static temperature hysteresis	+/- 0.6 ppm max.			
Frequency slope (Minimum of one measurement every 2°C)	+/-0.05ppm/°C@-20°C~+65°C +/-0.1ppm/°C@-30°C~+85°C +/-0.35ppm/°C@-40°C~+-30°C			
Start Up Time (90% of final RF level in Vp-p) (Within ± 0.5 ppm of final freq)	2.0 msec max.			

RoHS Compliant Lead free Lead-free soldering

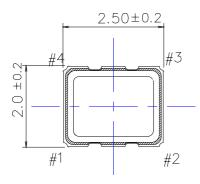
REV. NO.: 3

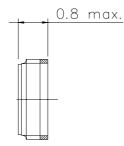
TAI-SAW TECHNOLOGY CO., LTD.

TST DCC Release document

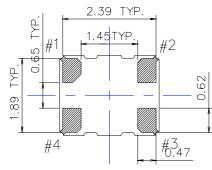
Harmonics	-8.0 dBc max		
	+/-1.0 ppm/year max @25°C first year		
Aging	+/-1.5 ppm/year max @25°C 2nd year		
Aging	+/-2.5 ppm/year max @25°C 5 years		
	+/-5.0 ppm/year max @25°C 10 years		
SSB Phase Noise (@1Hz Carrier Offset)	-50 dBc/Hz max		
(@10Hz Carrier Offset)	-80 dBc/Hz max		
(@100Hz Carrier Offset)	-105 dBc/Hz max		
(@1KHz Carrier Offset)	-130 dBc/Hz max		
(@10KHz Carrier Offset)	-148 dBc/Hz max		
(@100KHz Carrier Offset)	-150 dBc/Hz max		

Mechanical Dimensions (mm):





Unit :mm

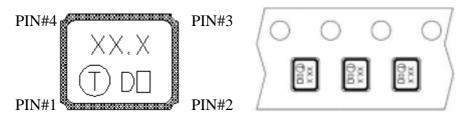


	Pin Out for TCXO
Pin#	Pin Connections
1	Ground Recommended
2	Ground
3	Output
4	Vcc

Marking:

Line 1: Frequency (16.0) Line 2: TST Logo + Date Code + Product Code (a~z and A~Z)

is TST internal tracking code, could be



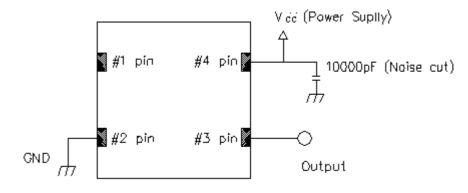
Date Code Table

WK01	WK02	WK03	WK04	WK05	WK06	WK07	WK08	WK09	WK10	WK11	WK12	WK13
Α	В	С	D	E	F	G	н	I	J	К	L	М
WK14	WK15	WK16	WK17	WK18	WK19	WK20	WK21	WK22	WK23	WK24	WK25	WK26
Ν	0	Р	Q	R	S	Т	U	V	W	Х	Y	Z
WK27	WK28	WK29	WK30	WK31	WK32	WK33	WK34	WK35	WK36	WK37	WK38	WK39
а	b	С	d	е	f	g	h	i	j	k	1	m
WK40	WK41	WK42	WK43	WK44	WK45	WK46	WK47	WK48	WK49	WK50	WK51	WK52
n	0	р	q	r	s	t	u	v	W	x	у	Z
TAI-SAW TECHNOLOGY CO., LTD.							TS	T DC	C			
						Re	elease	e doci	ument			

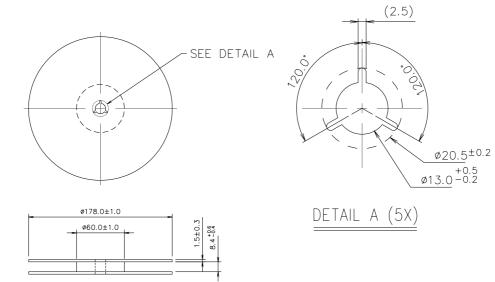
Product Code Table: (Under line With Even Year and Odd Year for Nothing)

Year						Product Code
2013	2015	2017	2019	2021	2023	
2014	2016	2018	2020	2022	2024	

Recommended Circuit

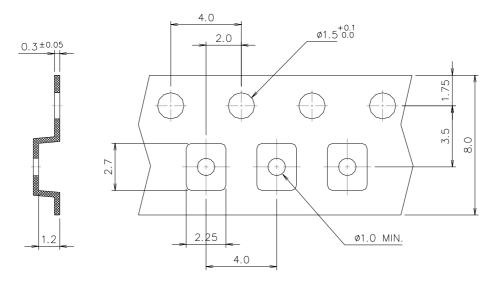


Reel Dimension

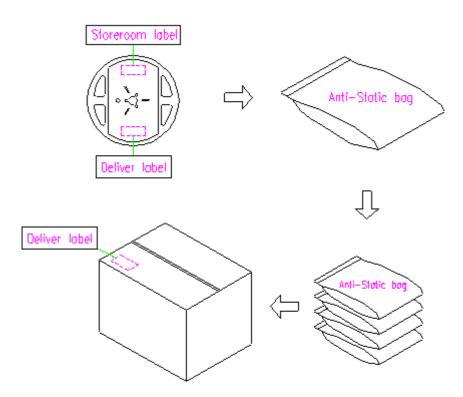


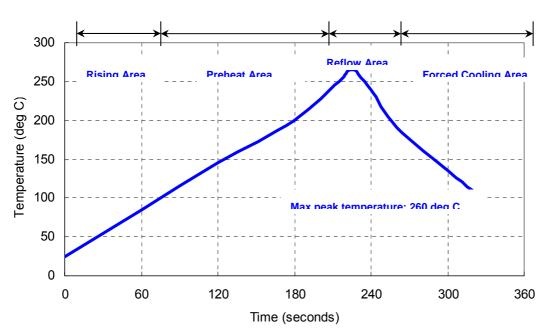
TAI-SAW TECHNOLOGY CO., LTD.

Tape Dimension



Packing Quantity/Packing: 1K pcs maximum per reel





Reflow Profile:

Notes of the Usage:

- 1. Touch the solder iron at 260+/-5 deg C onto the leads for 10+/-2 sec max or touch the solder at 350+/-5 deg C onto the leads for 3+/-0.5 sec.
- 2. In the customer's reflow process, if it will remain some mechanical stress at the soldering terminals, also make some cracks on the soldering termination. Some cracks will cause open or short circuit and cause of thermal increasing or smoking. Don't make any excess mechanical stress to soldering points.
- 3. In case of giving a heavy shock to the products, it may make an open or short circuit and cause of thermal increasing and smoking. To avoid heavy shock impact applying to products is strictly required.

Notes of the Storage:

 To keep products under the condition at the room temperature (-5~35 deg C) with normal humidity (45~75%). Absorption of moisture and dewdrop may make inferiority of characteristics and a short circuit.

TAI-SAW TECHNOLOGY CO., LTD.

- 2. Oxidization of terminals shall make the solderability more inferior. Dusts and corrosive gas will make a cause of the open or short circuit. Keep it in the clean place where is not in dusty and no corrosive gas.
- 3. Use the unti-static material to the storage package.
- 4. Don't put any excess weight to the TCXO in the storage process.
- 5. Don't move the product from the cold place to the hot place in the short time, otherwise it may make some dew-drop, then a short circuit may happen in case.
- 6. Storage periods should be maximum 6 months under condition of above item 1 after delivery from TST factory.
- 7. Once open the bag, there is possibility of electrical characteristics deterioration due to absorption of moisture. So, please use parts within 7 days after opening the bag.
- 8. If you have to keep parts without using after opening the bag, please put the drying agent in the bag, fold the bag and keep it in the place where temperature and humidity are controlled (nitrogen atmosphere box etc.)